

DISCLAIMER



Cautionary Notes Regarding Forward-Looking Statements

This Corporate Presentation ("Presentation") includes "forward-looking information" and "forward-looking statements" (collectively referred to as "forward-looking statements") within the meaning of applicable Canadian securities legislation, Section 27A of the Securities Act of 1934 in the United States of America, as amended, (the "Exchange Act") and Section 21E of the Securities Exchange Act of 1934 in the United States of America, as amended, (the "Exchange Act"). All statements other than statements of historical facts included in this Presentation, including, without limitation, those regarding Maple Gold Mines Ltd.'s ("Maple Gold", "we", "us" or "our") opinions and beliefs, financial position, business strategy, budgets, mineral resource estimates of enterprise value per resource ounce, ongoing or future development and exploration opportunities and projects, drilling, re-logging, geochemical and geological modeling plans, publication of updated mineral resource estimates, classification of mineral resources, and plans and objectives of management for properties and operations are forward-looking statements. Generally, forward-looking statements can be identified in this Presentation, without limitation, by the use of words or phrases such as "estimate", "project", "anticipate", "expect", "intend", "believe", "hope", "may" and similar expressions, as well as "will", "shall" and all other indications of future tense.

Forward-looking statements are based on certain estimates, expectations, analysis and opinions that management believed reasonable at the time they were made or in certain cases, on third party expert opinions. These forward-looking statements were derived utilizing numerous assumptions regarding expected growth, results of exploration and development, performance and business prospects and opportunities, general business and economic conditions, interest rates, the supply and demand for, deliveries of, and the level and volatility of prices of gold and related products, regulatory and governmental approvals, market competition, accuracy of mineral resource estimates and geological, operational and price assumptions on which such estimates are based, conditions in financial markets, future financial performance of Maple Gold, our ability to attract and retain skilled staff, our ability to procure equipment and supplies and results of exploration and development activities. While Maple Gold considers these assumptions to be reasonable, based on information currently available, they may prove to be incorrect. Forward-looking statements should not be read as a guarantee of future performance or results. To the extent any forward-looking statements constitute future-oriented financial information or financial outlooks, as those terms are defined under applicable Canadian securities laws, such statements are being provided to describe the current anticipated potential of Maple Gold and readers are cautioned that these statements may not be appropriate for any other purpose, including investment decisions.

Forward-looking statements in this Presentation involve known and unknown risks and uncertainties and other factors that may cause our actual events, results, performance or achievements to be materially different from any future events, results, performance or achievements expressed or implied by such forward-looking statements. Risks and uncertainties that may cause actual events, results, performance or achievements to vary materially include, but are not limited to, risks inherent to mineral exploration and development activities, changes in gold prices, changes in interest and currency exchange rates, inaccurate geological and metallurgical assumptions, unanticipated operational difficulties, government action or delays in the receipt of government approvals, adverse weather conditions, unanticipated events related to health, safety and environmental matters, labour disputes, failure of counterparties to perform their contractual obligations, changes or further deterioration in general economic conditions, and other risks discussed in Maple Gold's filings with Canadian securities regulators available on the System for Electronic Document Analysis and Retrieval Plus (SEDAR+) at www.sedarplus.ca or our website at www.maplegoldmines.com. The foregoing list is not exhaustive of all factors and assumptions which may have been used. We cannot assure you that actual events, performance or results will be consistent with these forward-looking statements and management's assumptions may prove to be incorrect. Our forward-looking statements reflect Maple Gold's views as at the date of this Presentation. Except as may be required by law or regulation, Maple Gold undertakes no obligation and expressly disclaims any responsibility or obligation or undertaking to publicly release any updates or to revise any forward-looking statements, whether as a result of new information, future events or otherwise to reflect any change in Maple Gold's expectations or any change in events, conditions or circumstances on which any suc

Scientific and Technical Information

All scientific and technical information in this Presentation relating to the Douay Gold Project is based on and derived from the technical report entitled "Technical Report on the Douay and Joutel Projects Northwestern Québec, Canada Report for NI 43-101" with an effective Date of March 17, 2022 and dated April 29, 2022, prepared in accordance with National Instrument 43-101—Standards of Disclosure for Mineral Projects. The scientific and technical information relating to the Douay Gold Project contained herein is subject to all of the assumptions, qualifications and procedures set out in the said technical report.

The scientific and technical information contained in this presentation was reviewed and prepared under the supervision of Jocelyn (Josh), Pelletier Msc, F-SEG, P. geo., Chief Geologist, of Maple Gold. Mr. Pelletier is a Qualified Person under National Instrument 43–101 – Standards of Disclosure for Mineral Projects. Mr. Pelletier has verified the data related to the exploration information disclosed in this presentation through his direct participation in the work.

Cautionary Note to US Investors Concerning Resource Estimates

Information in this Presentation is intended to comply with the requirements of the TSX Venture Exchange Inc. and applicable Canadian securities legislation, which differ in certain respects with the rules and regulations promulgated under the United States Securities Exchange Act of 1934, as amended, as promulgated by the Securities and Exchange Commission. The Reserve and Resource estimates in this Presentation were prepared in accordance with National Instrument 43–101 – Standards of Disclosure for Mineral Projects ("NI 43–101) adopted by the Canadian Securities Administrators. The requirements of NI 43–101 differ significantly from the requirements of the United States Securities and Exchange Commission.

General

All information and data provided in this Presentation is strictly private and confidential. No person is authorized to copy or re-distribute any materials in this presentation without the express permission of Maple Gold.

EXPLORING MAPLE GOLD





Maple Gold Investment Highlights

- 100% control of a ~400 km² District-Scale Property with:
 - 1. Established ~3.0 Moz Gold Mineral Resource¹ (Douay)
 - 2. Past-Producing High-Grade Mining Complex (Joutel)
 - 3. Significant Blue-Sky Exploration Potential
- Strategically Located in Québec's Abitibi Gold Belt with a Rich Mining History & Exceptional Infrastructure
- Value-Oriented & Data-Driven Exploration Approach
- Top-tier Strategic Partner (Agnico Eagle)

¹ The Douay Project contains Indicated Mineral Resources estimated at 10 million tonnes at a grade of 1.59 g/t Au, and Inferred Mineral Resources estimated at 76.7 million tonnes at a grade of 1.02/t Au. See the technical report for the Douay Gold Project entitled "Technical Report on the Douay and Joutel Projects Northwestern Québec, Canada Report for NI 43-101" prepared by SLR Consulting (Canada) Ltd. with an effective date of March 17, 2022 and dated April 29, 2022.

STRATEGIC TRANSFORMATION AND ACHIEVEMENTS



1-Year Milestones Achieved

Financial and Strategic



Negotiated a company-friendly restructuring transaction providing 100% ownership of Douay/Joutel providing a clear path to project advancement



Raised C\$4M at a premium with Agnico Eagle increasing their equity ownership to 19.9%

Operational and Optimization



Compilation and reinterpretation of extensive project database to drive better future exploration success



Significant reduction in G&A expenditures (>67% reduction), redirecting more capital into ground exploration



Enhanced management, board and advisory team with expertise in technical operations, capital markets and corporate governance

Go-Forward Strategy and Growth Catalysts



Data-driven exploration approach focused on adding economic gold ounces and making new discoveries



De-risking 3.0 Moz Douay resource and validating highgrade Joutel trends



Resource expansion and discovery drill program starting Q4/2024:



Strategic infill drilling at Douay to convert to Indicated Resources



Step-out drilling to extend known mineralization



Target new areas using advanced geophysics and geochem



Focus on newly defined Casa Berardi Deformation Zone and dextral strike-slip rotation interpretation creating pressure shadows and potential traps for gold mineralization

JV RESTRUCTURING & FINANCING TRANSACTION HIGHLIGHTS



- Maple Gold gains 100% control and a clear path to advance Douay/Joutel according to its own timeline without near-term dilution risk at the project level
- Upon Maple Gold achieving key development milestones¹, Agnico Eagle has the option to purchase a 50% interest in Douay/Joutel by paying C\$12M + 2X cumulative expenditures, which could fund a significant portion of Maple Gold's future project capital expenditures
- Strong alignment with Agnico Eagle raising its equity ownership in Maple Gold to 19.9% at \$0.085/share (a ~42% premium) with no warrants and a standard 4-month hold period
- Maple Gold's planned H2 2024 exploration program is now fully funded, with C\$5.6 million going into the ground, comprised of C\$4.05M in flow-through financing proceeds plus a 38.75% refundable Québec mineral exploration tax credit (METC)

Maple Gold's President & CEO, Kiran Patankar with Agnico Eagle's Director, Geoscience, Dr. Olivier Côté-Mantha. at the Douay/Joutel project in August 2024

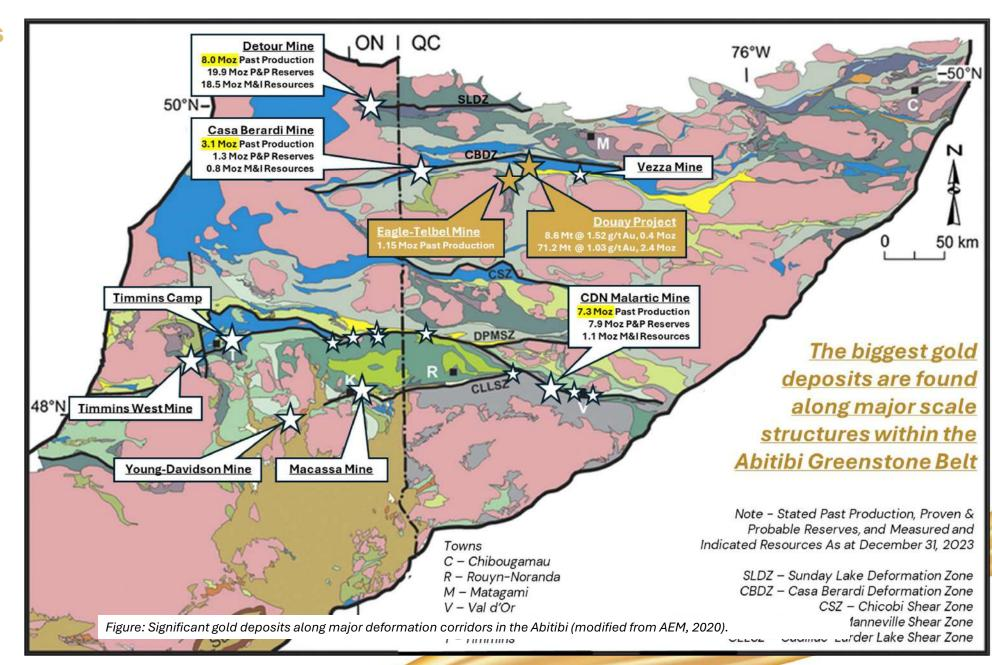
¹Maple Gold completing a PFS/FS with a minimum NPV_{5%} of C\$300M and making a pre-financing construction decision

KEY DEPOSITS IN THE REGION



Located Among Abitibi's Gold Giants

- Parallel Alignment with Major Gold-Bearing Structures
- Deep, mantle-tapping structure (Casa Berardi) w/porphyry emplacement, lamprophyre and carbonatite in core
- Warp in structure over kilometric scale
- Multiple styles of mineralization on a single district-scale land package (porphyry, vein, shear, VMS)
- Rocks of varying competencies and chemistry acting as fluid buffer
- Geophysical anomalies over 12km, known mineralization over 6km



ORGANIC GROWTH PIPELINE



Objectives: Economic Gold Ounces and Project Development



Priority 1: Douay

Empiric Systematic Geological compilation Increasing Resources (continuity at depth) Under-evaluated high-grade gold zones (development)



Priority 2: Eagle-Joutel

EagleWest: High-grade gold close to surface

Telbel: Continuity of high-grade ore-shoots at depth



Priority 3: VMS*

Morris: Potential VMS* 45k: Potential VMS*



Priority 4: Greenfield

NE-IP: Potential IRGD** + cpy veins

P8: Potential VMS* + Zn veins 35k+25k: Potential IRGD**

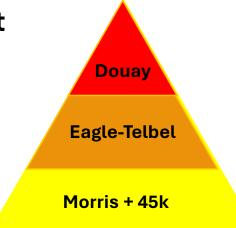
McClure: Potential VMS* and OGD***

Deposit Types

*VMS: Volcanogenic Massive Sulfides deposit

**IRGD: Intrusive Related Gold Deposit zone

***OGD: Orogenic Gold Deposit



NE-IP + P8 + 25k + 35k + McClure

Low cost + Moderate risk = **High Rewards**

Moderate cost + Low risk = **High Rewards**

Low cost + Moderate risk = **Moderate Rewards**

Low cost + High risk = **Moderate Rewards**

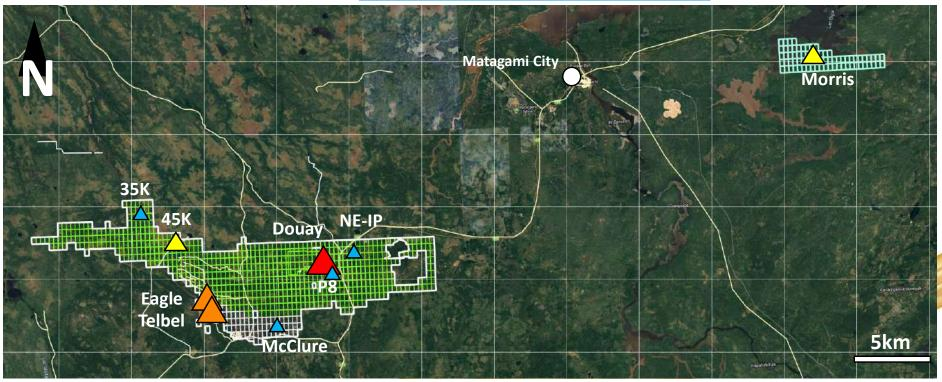


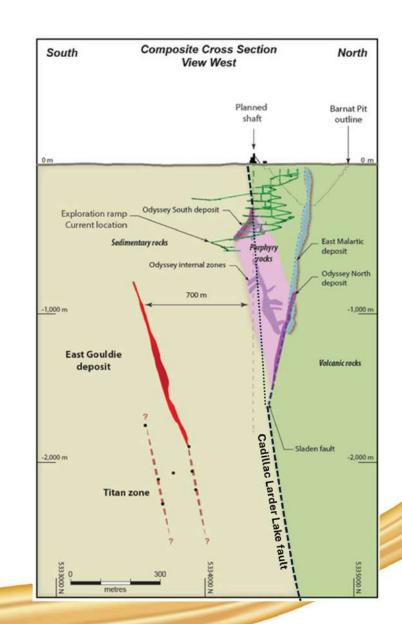
Figure: Location of the Maple Gold projects in the Douay-Joutel and Morris claim block properties.

FINDING GIANTS AEM'S MALARTIC AND ODYSSEY



Odyssey Deposits Implications for the Douay Project

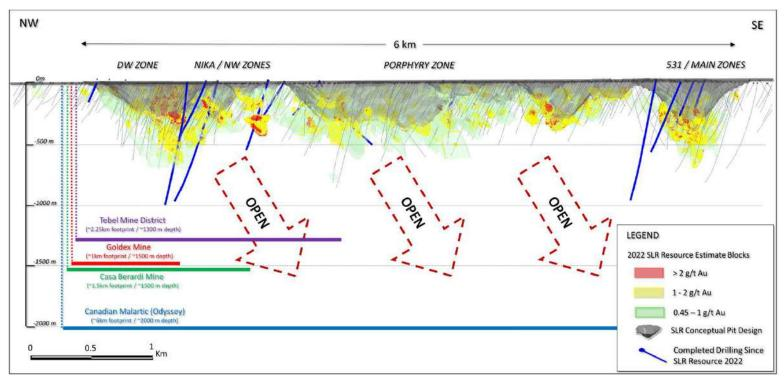
Features	Odyssey Gold Deposits (AEM)	Douay Gold Deposits (MGM)
Major Structures/Breaks	Cadillac Larder Lake fault	Casa Berardi fault
Deep Seated, Mantle Tapping Structure	Yes	Yes
Multiple Favourable Host Rocks	Yes	Yes
Multiple Deposit Types	Yes	Yes
Large Alteration Footprint	Yes	Yes
Structural control with plunging high-grade shoots	Yes	Yes
Definition drilling depths	500 to 2500 m	<500 m
Targeting of Sediments	Yes	Limited
Total Drillhole meterage	> 1,100,000 m over 10 years	250,000 m over 40 years
Average Drillhole spacing	<75m for Indicated	100-200m for Inferred



FINDING GIANTS AEM'S MALARTIC AND ODYSSEY



The Douay-Joutel JV was based on the Canadian Malartic JV Partnership



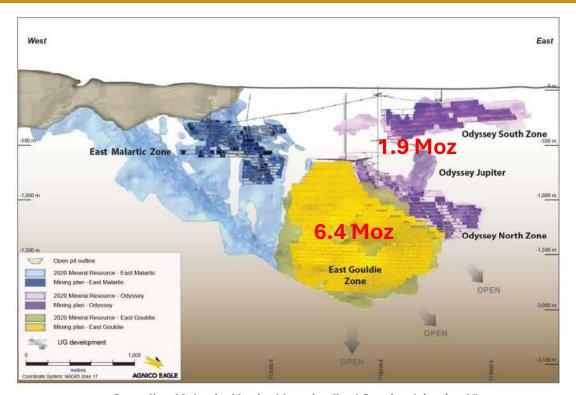
NW-SE vertical longitudinal section (all zones) showing distribution of below-pit-shell underground blocks >1.15 g/t Au cut-off. Other mine/project information shown for reference only.

- Average vertical drill depth at Douay is less than 300 m
- Deep drilling campaign now underway
- Abitibi mines renowned for vertical continuity / higher grades at depth
- Canadian Malartic, Casa Berardi, and Goldex mines all have defined resources/mineralization down to 1,500-2,000 m*

*As per latest reports. Disclaimer: Mineralization hosted on adjacent and/or nearby properties is not necessarily indicative of mineralization hosted on the Company's property.

TSX.V: MGM OTCQB: MGMLF

Canadian Malartic is now one of Canada's largest gold mines

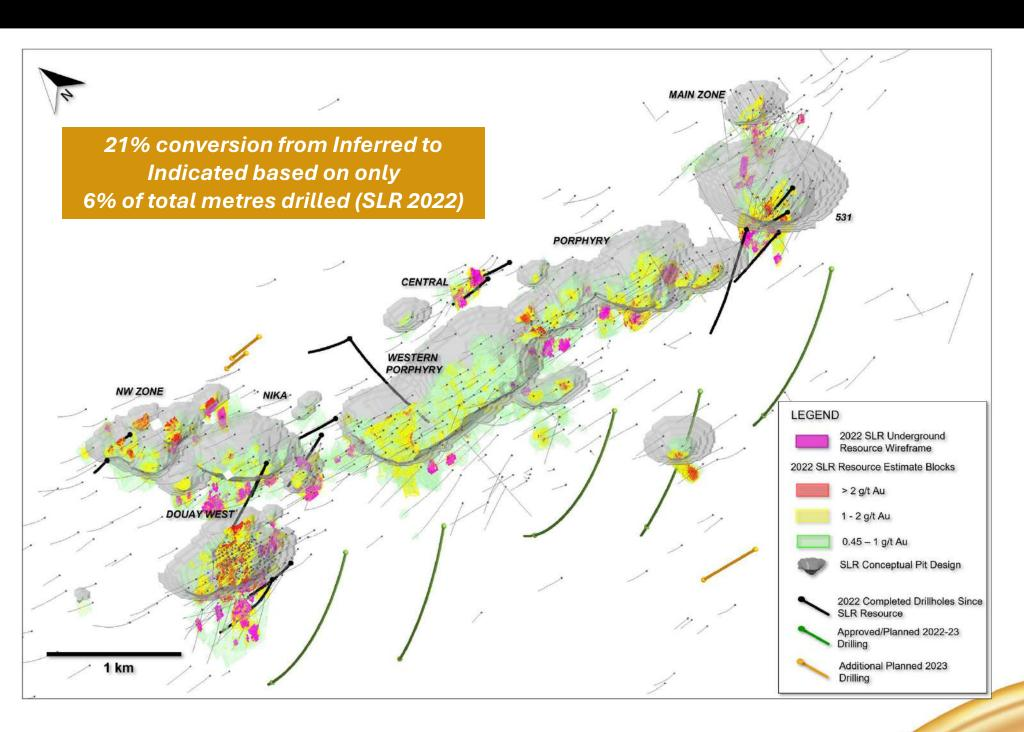


Canadian Malartic, Vertical Longitudinal Section (viewing N)

- 2014: AEM/YRI Acquired OSK for <u>C\$3.9bn</u> (M&I: 11.1 Moz Au @ 1.06 g/t Inf: 1.1 Moz Au @ 0.75 g/t)
- 2018: East Gouldie discovery made (6.4 Moz current resource ensures longterm viability of Odyssey Underground)
- 2020: Development of Odyssey Underground mine complex is approved (1.9 Moz current resource extends Malartic's mine life until 2039)

DOUAY CONCEPTUAL OPEN PIT MINE PLAN (2022 MRE)





One of Quebec's Largest Undeveloped Gold Resources

Indicated:

10.0 Mt @ 1.59 g/t Au for **511 koz Au**

Inferred:

76.7 Mt @ 1.02 g/t Au for **2.53 Moz Au**

The 2022 MRE demonstrated the potential to upgrade/optimize the existing mineral resource within the currently drilled interval

VECTORING TO IMPROVE TARGETING





Layering + Porosity + Reactivity

Rock Features + Structures

Structural Geology

Fold + Faults + Fractures

Rock Structures + Ore Traps

Geophysics

Physical Properties (magnetic and electrical)

Underground Mapping

Geochemistry

Element + Alteration + Host Rocks

Identify Presence of Minerals

Metallogeny

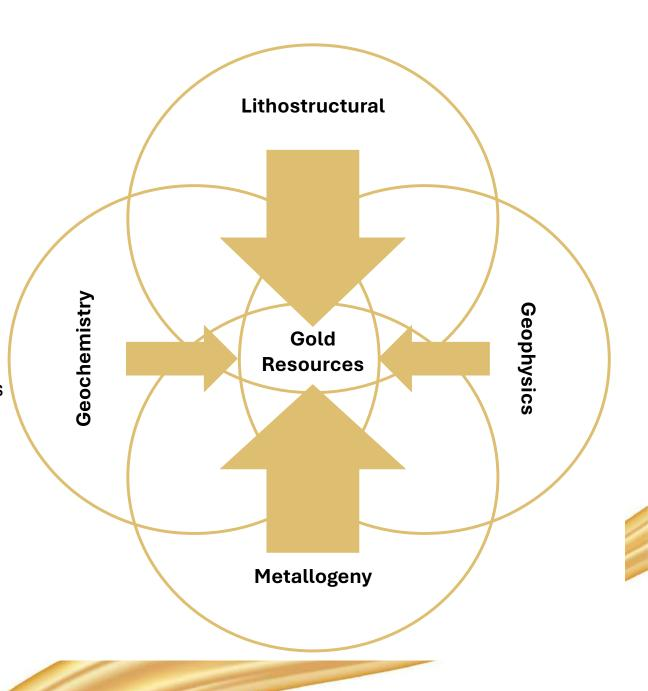
Process + Structure

Metal Formation Potential

3D Modeling

Data Analysis + Vectoring

Predictive Modeling





Winter 2023: Compilation and evaluation of all previous data and assays

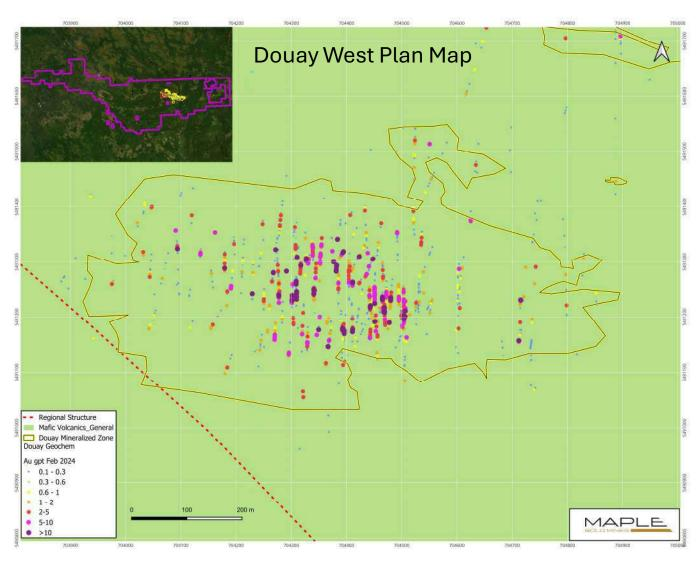


Figure 1: Plan Map showing the gold assays from drill holes at the Douay West zone.

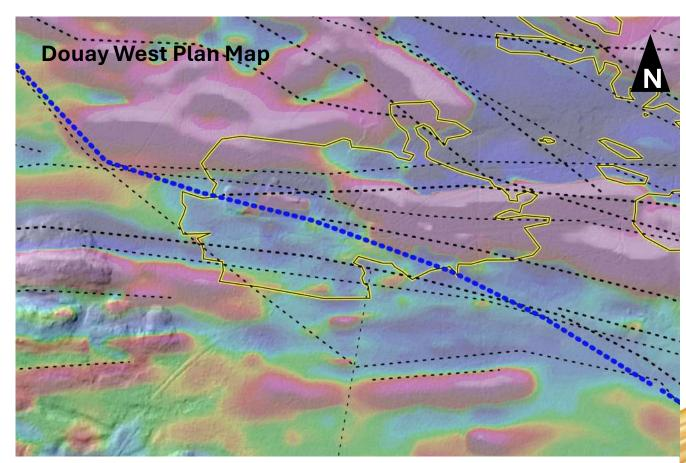


Figure 2: Apparent structures interpreted from Mag-survey and Lidar topography at the Douay West zone.



Progression - Winter 2024: Building lithostructural layers based on selective drill hole relogging with new deposit-wide cross-sections, longitudinal sections and level plans

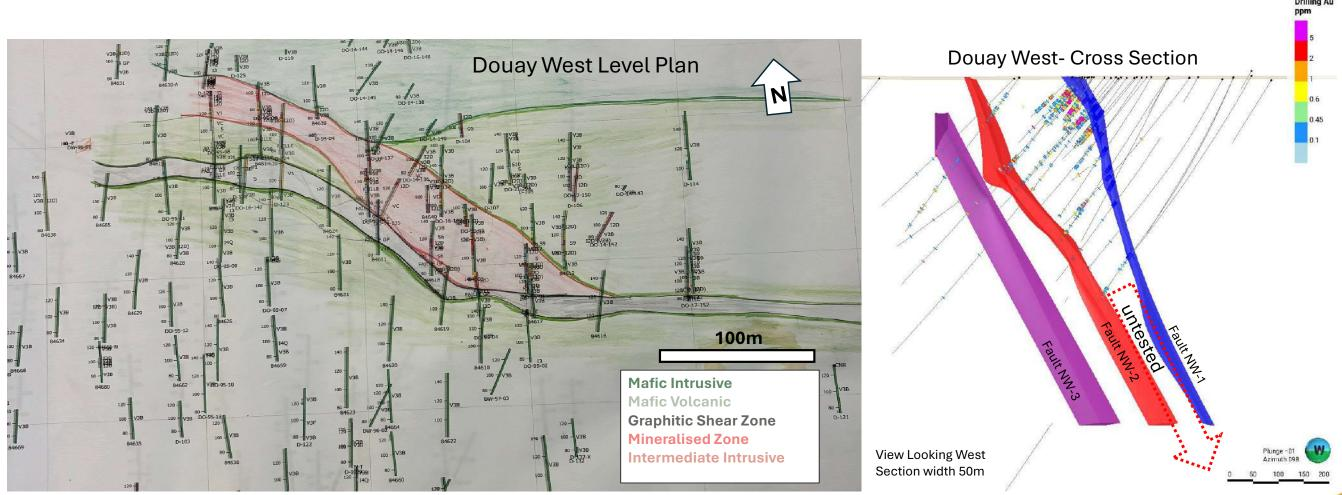


Figure 1: Hand-drawn Plan Level showing structural control on gold mineralization at the Douay West zone

Figure 2: Cross-section showing parallel structures at Douay West zone



Spring 2024: Robust lithostructural layer with structural constraints to predict gold mineralisation

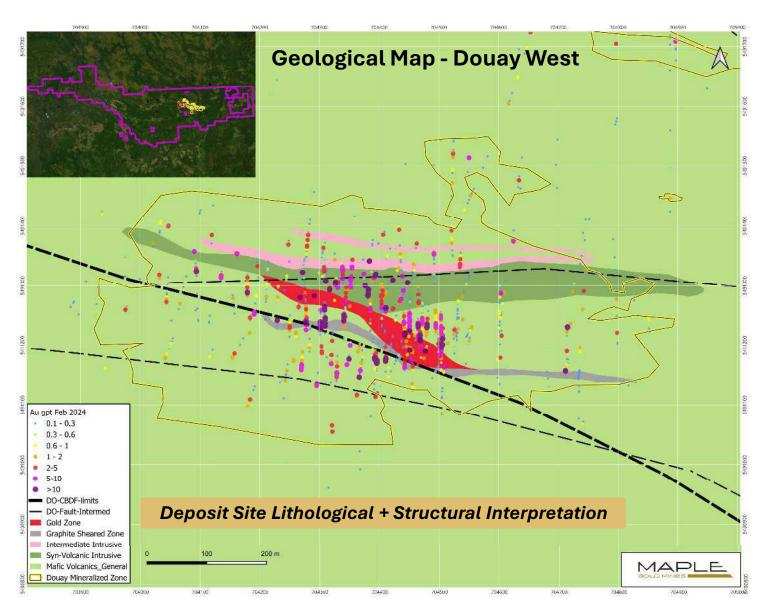


Figure 1: Geological map showing lithostructural control on gold mineralization at the Douay West zone.

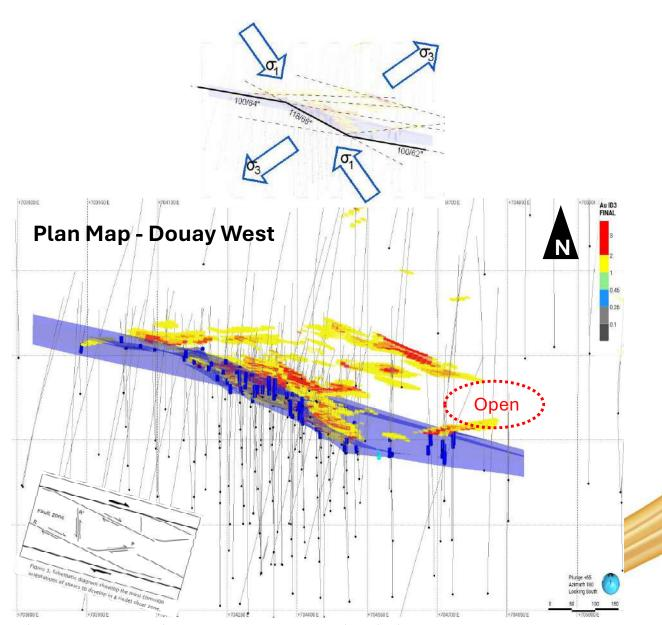


Figure 2: Plan map showing structural control on gold mineralization at the Douay West zone.



Douay West Zone (DW): Highest Drilling Density

190 holes for a total of 57,512m drilled core

Resource Type	Tonnes (Mt)	Grade (g/t Au)	Metal Content (K oz Au)
OP-Indicated	4.2	2.13	286
OP-Inferred	3.7	1.39	169
UG-Inferred	1.4	1.77	_82_
			537

Table: Resource Estimation for Douay West zone (SLR, 2022)

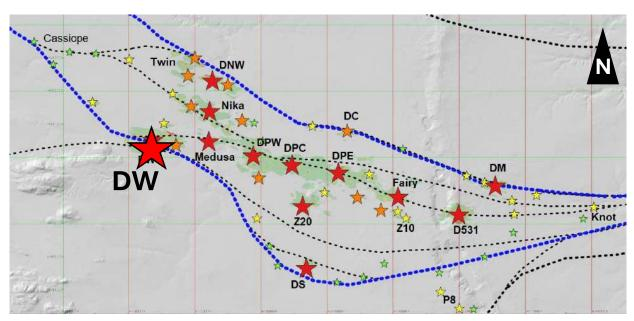


Figure 1: Mineralised zones along the Casa-Berardi Deformation Zone.

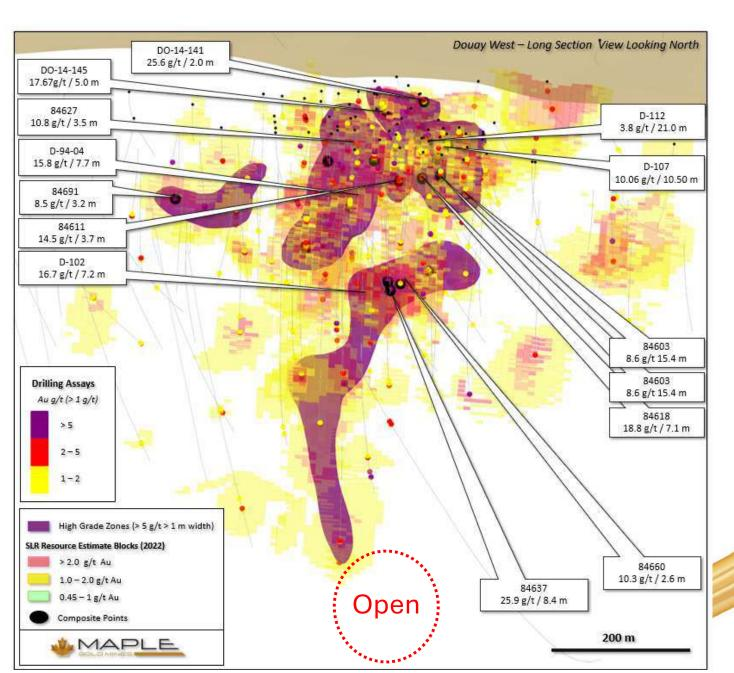


Figure 2: Long-section showing the high-grade gold zones in the Douay West zone.

TSX.V: MGM OTCQB: MGMLF NOVEMBER 2024 | 15



Douay 531 Zone (531): Best drill intercept showing 28m at 8.8 g/t Au

65 holes for a total of 27,630m drilled core

Resource Type	Tonnes (Mt)	Grade (g/t Au)	Metal Content (K oz Au)
OP-Indicated	0.6	2.85	58
OP-Inferred	6.2	1.47	291
UG-Inferred	1.4	1.8	<u>_79</u> _
			428

Table: Resource estimation for Douay 531 zone (SLR, 2022).

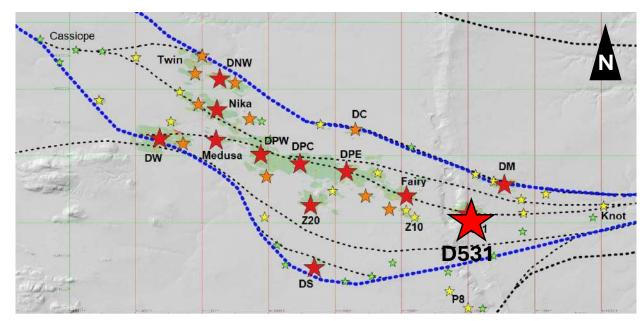


Figure 1: Mineralised zones along the Casa-Berardi Deformation Zone.

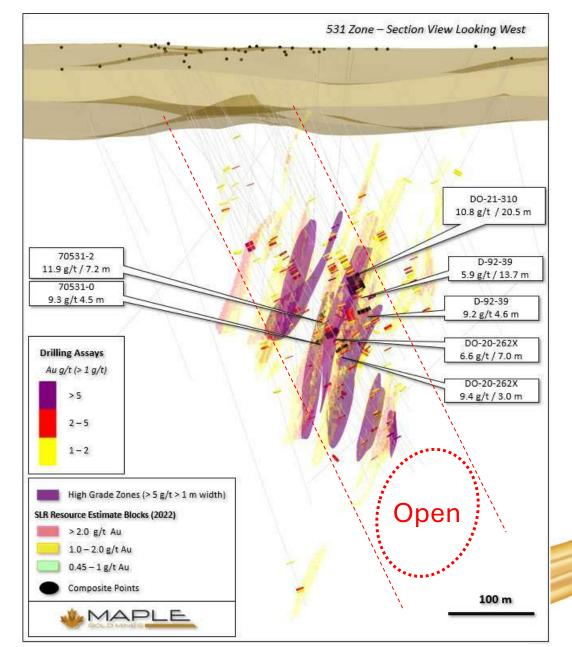
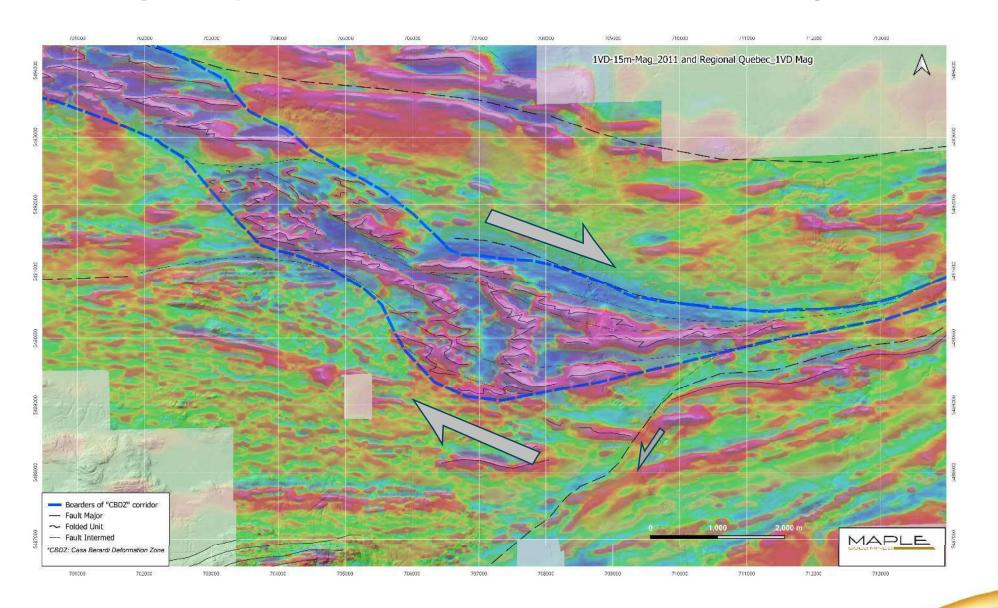


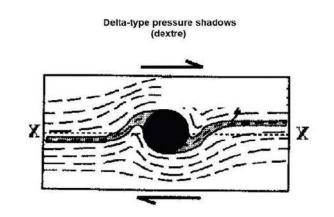
Figure 2: Cross-section showing high-grade gold zones in Douay 531 zone. MBER 2024 | 16

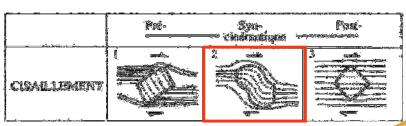
IDENTIFYING STRUCTURAL CONTROLS



Unveiling Douay Deformation Corridor: Dextral Strike-Slip Fault Showing Delta-Type Deformation



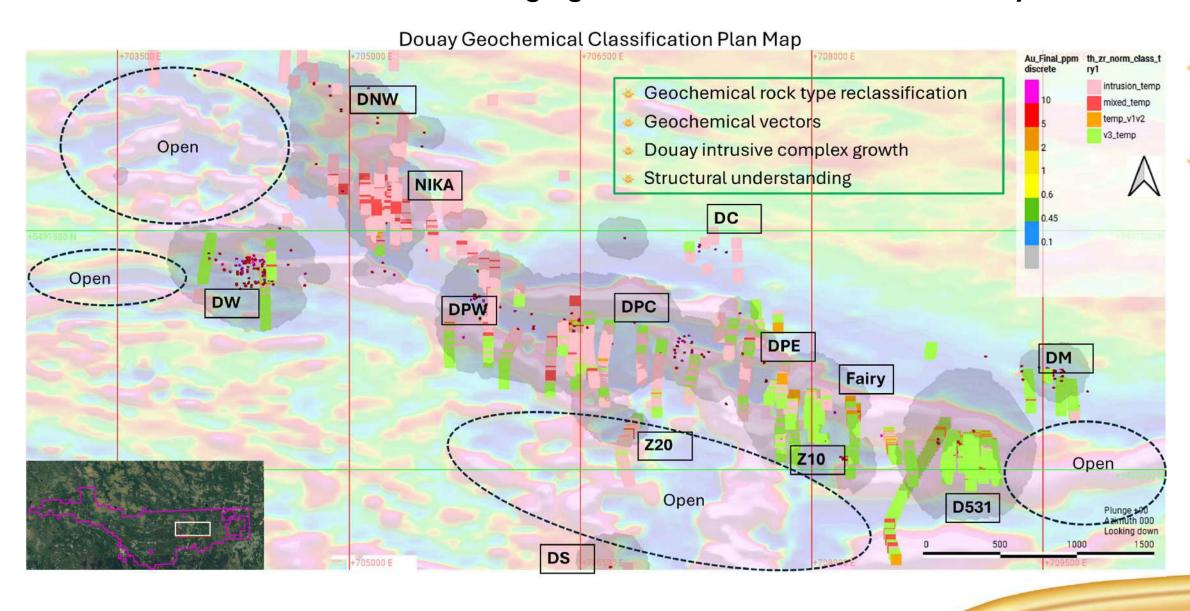




GEOCHEMICAL RECLASSIFICATION & VECTORING



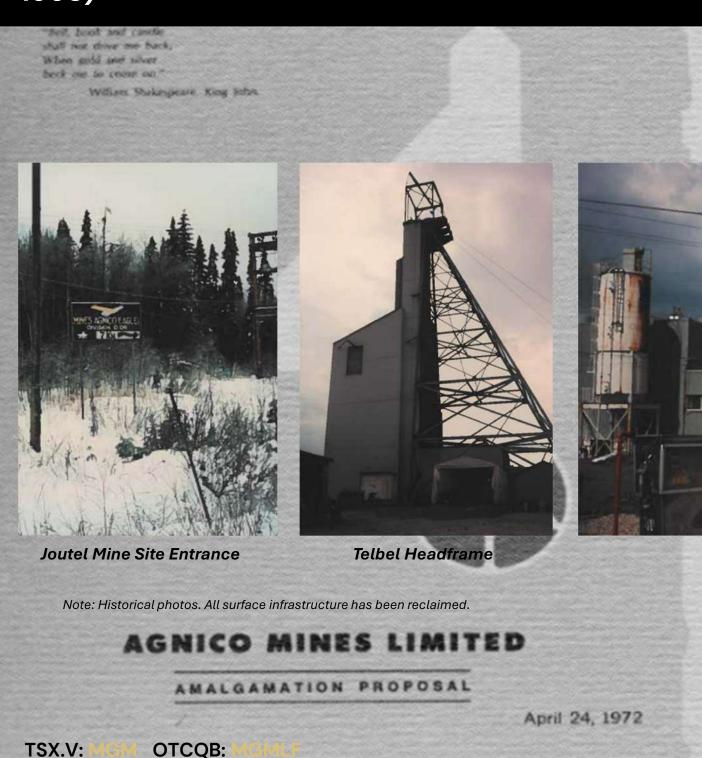
Geochemical Classification: Leveraging Extensive Multi-Element Assay Data




- Crucial reclassification that enhances understanding of the structural system
- Geochemistry can now be used as a mineralization vector, guiding us towards potential mineral-rich areas

AGNICO EAGLE'S 1ST GOLD MINE: JOUTEL MINE COMPLEX (1974–1993)







Eagle Mine Mill Complex

Bell, Book and carelle

shalf not strive me back.

William Shakespeare, King John.

When gold and shee

her's me to some on."





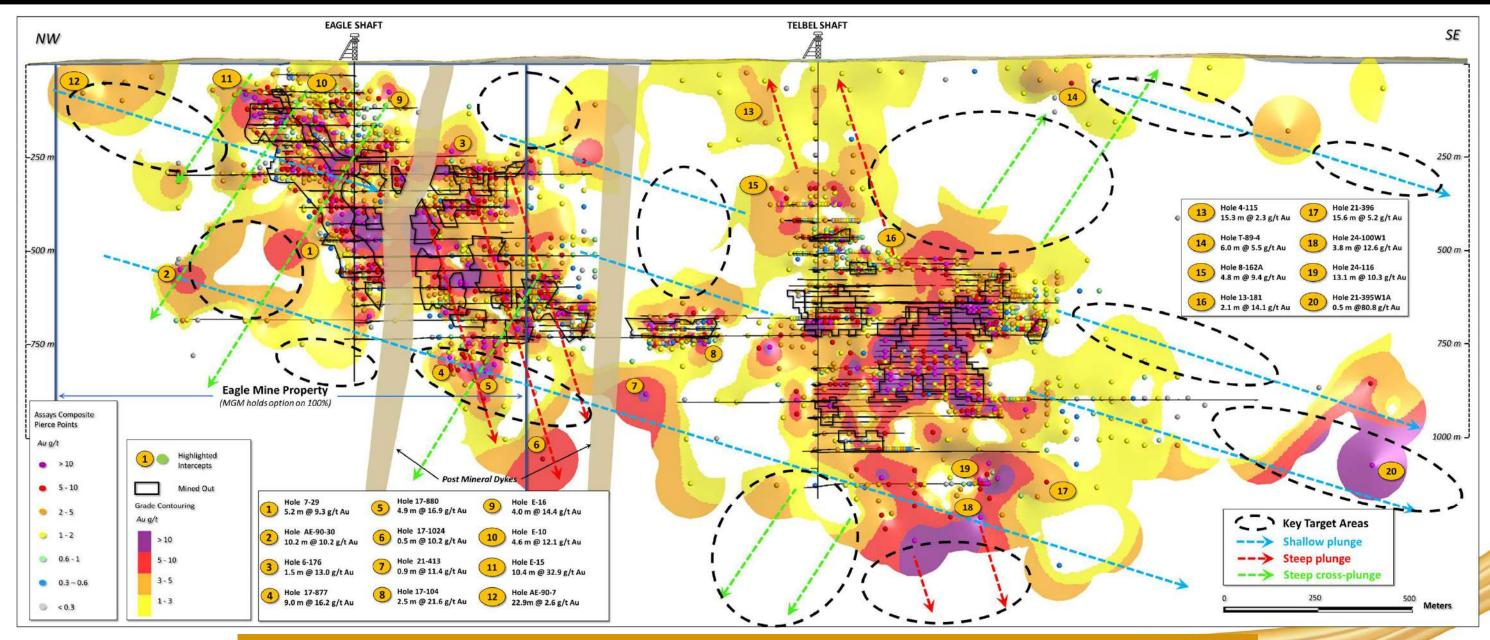
AMALGAMATION PROPOSAL

April 24, 1972

OCTOBER 2024 | 19

JOUTEL LONG SECTION SHOWS SIGNIFICANT DRILLING GAPS





A High-Grade Restart Opportunity with Excellent Near-Mine Expansion Potential

SETTING THE STAGE THE DOUAY ONE-YEAR TRANSFORMATION



WHERE WE STARTED?

- 48 Years of exploration work on the **Project (1976-2024)**
- 976 drillholes totaling 289,330m
- 3.0 Moz gold resource
 - OP IND (10.0 Mt @ 1.59 g/t Au - 511 Koz)
 - OP INF (68.2 Mt @ 0.94 g/t Au - 2,067 Koz)
 - UG INF (8.5 Mt @ 1.68 g/t Au - 460 Koz)
- Poor geological understanding of key controls on gold mineralization
- Limited work on alteration and geochemical vectoring to chase high-grade gold

WHAT WE DID?

- Overhauled drillhole database: additional data entry and digitizing of historic records
- Relogging of >20,000m drill core
- Collection of new XRK, Magnetic susceptibility and geochemical data
- Use of key technical consultants to review geology and geochem data
- Generation of new drillhole crosssections and level plans
- Synthesis of all data to produce new 3D geological & structural models
- New geochemical vectoring to identify prospective areas
- **Streamlined Douay site operations**

WHAT WE LEARNED?

- Major advancements in terms of understanding of Douay geology (favorable Fe-rich mafic volcanics and unlogged interflow sediments)
- Recognition of multiple gold mineralization styles and host rocks (IRGS, Orogenic, Porphyry, Synvolcanic-Exhalative)
- New structural model (The Douay **Deformation Zone) with dextral** strike-slip motion creating pressure shadows and gold traps
- Better understanding of control on higher grade gold shoots (interplay of geology & structures, albite)
- New drill targets for 2024/2025

DEVELOPING DRILL TARGETS FOR FALL / WINTER 2024



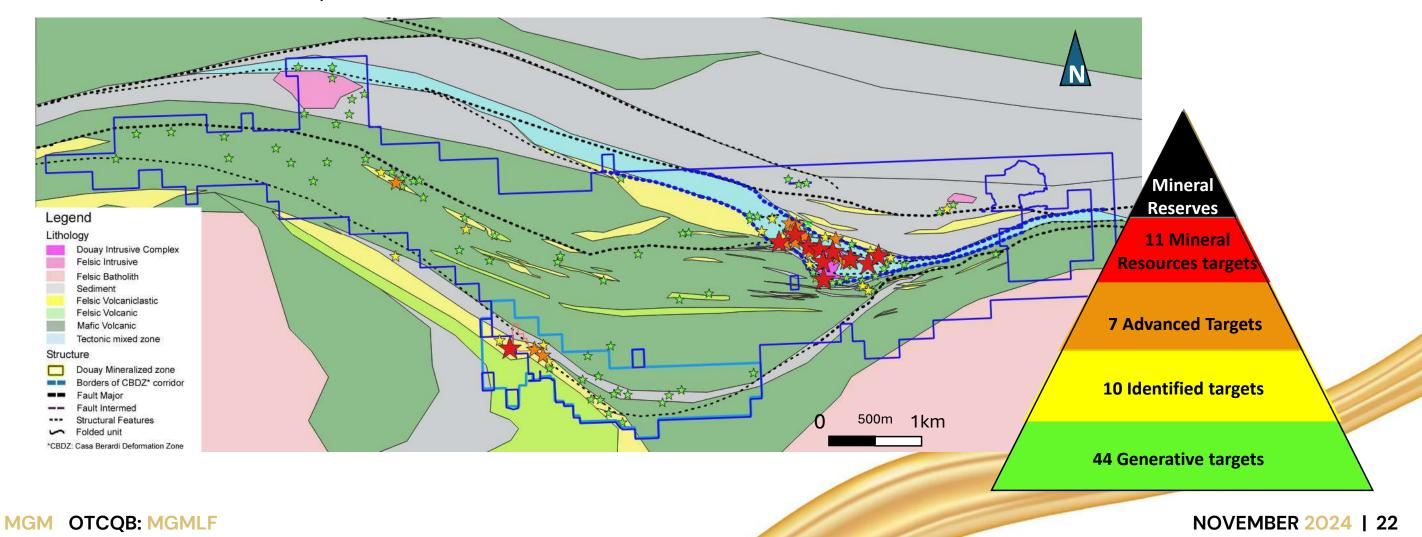
Ranking of Potential Zones on the Douay/Joutel Property

Level 1: Expansion of Economic Gold Ounces

Level 2: Confirmation of ore-bodies continuity


Level 3: Investigation of mineralised zones

Level 4: Evaluation of potential zones





PROJECT INFRASTRUCTURE













EXPERIENCED MANAGEMENT / BOARD / ADVISORS



Senior Management Team



Kiran Patankar President, CEO & Director



Michael Rukus Interim CFO



Ian Cunningham-Dunlop, P.Eng. VP, Technical Services



Josh Pelletier, P.geo. Chief Geologist



Wilma Lee
VP HR, Compliance &
Corp Secretary



Stephane Tremblay
Project Manager

MACQUARIE





GOLDCORP



Board of Directors & Technical Advisors



Michelle Roth
Chairperson/Director



Kiran Patankar President, CEO & Director



Dr. Gérald RiverinDirector/Tech Advisor



Maurice Tagami, P.Eng. Director/Tech Advisor



Darwin Green, P.Geo.
Director



Paul Harbidge Technical Advisor

Major mining company & capital markets experience with successful discovery & transaction track records

MARKET SNAPSHOT



Capital Structure (as of September 30, 2024)

Shares Outstanding	376.2M
Options ¹	15.6M
Fully Diluted ²	396.OM

Market Data (as of November 1, 2024)

52-week high/low share price	C\$0.09/ C\$0.05
Basic Market Capitalization	~C\$30.1M
Avg. 3-month daily volume (TSX.V)	~156,000
·	·

Financial Position

Cash (as of June 30, 2024)	C\$5.3M
----------------------------	---------

¹ Average strike price of options is C\$0.14

Research Coverage



Michael Gray

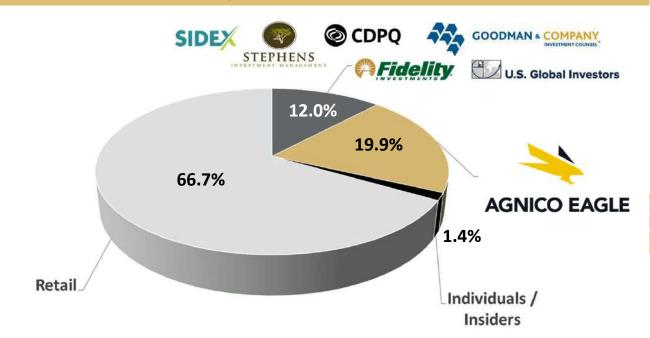


Lauren McConnell



Mark Reichman

Major Shareholders



² Includes 4.2M RSUs/DSUs

MAPLE GOLD SUMMARY



- Pure Canadian gold play in a top tier jurisdiction (Québec) with excellent infrastructure
- Established ~3.0 Moz gold resource¹ (Douay) and high-grade, past-producing mine trend (Joutel)
- Highly prospective ~400 km² property package with 55 km of strike length on the Casa Berardi Break
- Strategic partnership with Canada's largest gold producer (Agnico Eagle)
- Strong management/technical team and board of directors focused on prudent capital allocation, disciplined exploration and responsible development of district-scale gold projects in Québec
- Well-capitalized with ~C\$5.3M in cash
- Fully-funded resource expansion / discovery drill program expected to commence late Fall 2024

Maple Gold is currently trading at an EV/total contained resource multiple of <u>~US\$6/oz Au</u>, which is a significant discount to its North American gold exploration peers

¹The Douay Project contains Indicated Mineral Resources estimated at 10 million tonnes at a grade of 1.59 g/t Au, and Inferred Mineral Resources estimated at 76.7 million tonnes at a grade of 1.02/t Au. See the technical report for the Douay Gold Project entitled "Technical Report on the Douay and Joutel Projects Northwestern Québec, Canada Report for NI 43-101" with an effective Date of March 17, 2022 and dated April 29, 2022.

CONTACT INFORMATION



MAPLE GOLD MINES LTD.

1111 WEST HASTINGS STREET, SUITE 600 VANCOUVER, BC, V6E 2J3, CANADA

PHONE: +1 (647) 265-8688

EMAIL: INFO@MAPLEGOLDMINES.COM WEBSITE: WWW.MAPLEGOLDMINES.COM

Northern lights at the Douay Gold Project

TSX.V: MGM OTCQB: MGMLF